





## **Employer Branding**

Perception being reality

Global sector report

**Informatics - Consulting** 



**Results Randstad Award 2012** 

#### table of contents

#### 1. Study background and study design

#### 2. Overall results

- what are the most important factors when choosing an employer?
  - = main factors defining attractiveness
- least important versus most important factors when choosing an employer
- recruiting: which channels do potential employees use to find a job?

#### 3. Comparison between sectors

- how attractive is your sector compared to other sectors?
- how attractive is your sector for potential employees?
- how does your sector rate on the various factors compared to other sectors?



## study background and

study design



#### Randstad Award 2012

## Randstad Award based on perceived attractiveness of companies amongst a large audience

- attractiveness measured for 150 biggest employers in 14 countries (\*) in Europe, APAC and North America; sector results are based on the results at company level within this sector
- most attractive employer determined by means of the question: `Would you like to work for this company?'
- employers evaluated on 10 various factors

#### National representative sample of potential employees

- representative on region, age, sex and education
- comprising current students, employed and unemployed workforce aged between 18 and 65 years old

#### Interviews conducted online between October 2011 and February 2012

(\*) participating countries in Europe:

(\*) participating countries in APAC & North America:

Belgium: 12th edition

Australia, India, New Zealand: 2nd edition

France, Germany, Spain & Netherlands: 3<sup>rd</sup> edition

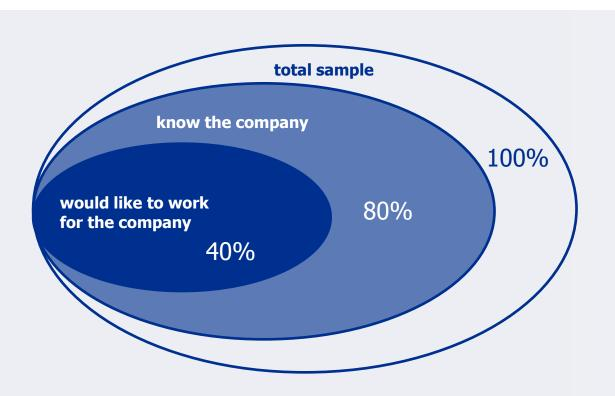
Canada: 2<sup>nd</sup> edition

Italy, Poland & UK: 2<sup>nd</sup> edition

Singapore, Japan: 1st edition



#### absolute and relative attractiveness



- absolute attractiveness = 40/100 = 40%
- relative attractiveness = 40/80 = 50%



### questionnaire

1. Which aspects are important to you in choosing to work for a specific company?

top 5 ranked from most important aspect to least important

2. Do you know this company?

yes/no

3. Would you like to work for this company?



4. Association known companies with specific factors





#### some definitions

#### Name Awareness

 to know the company well enough to have an opinion/perception about the company

#### **Absolute Attractiveness**

 amongst all respondents (total sample); % that would like to work for the company

#### Relative Attractiveness

- = Randstad Award
- amongst respondents who know the company; % that would like to work for the company
- removes the 'size' bias
  - big companies having the advantage to be known by most people and as a consequence often rank amongst the top on absolute attractiveness



## success of a company hinges on the quality and talent of its employees

Competitive Image to attract right candidates

Business success

High retention to ensure a stable work force

Satisfied customers

Improve cost management to reduce costs for search & selection

Qualified workers



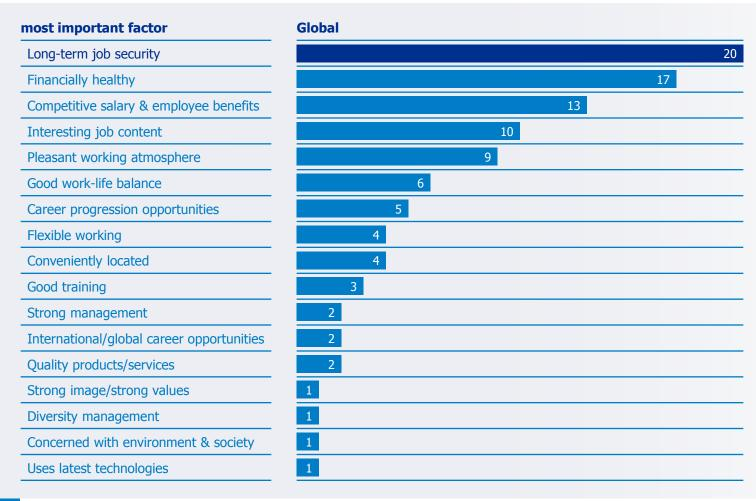
### overall results

what are the most important factors when choosing an employer?



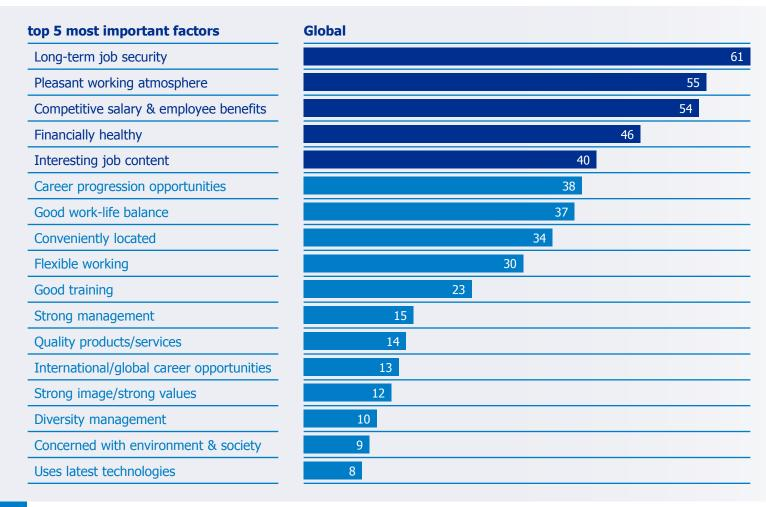
## job security is the most important factor for a fifth of potential employees, followed by financial health and competitive salary & employee benefits

which is the <u>most important</u> factor to you in choosing to work for a specific company?



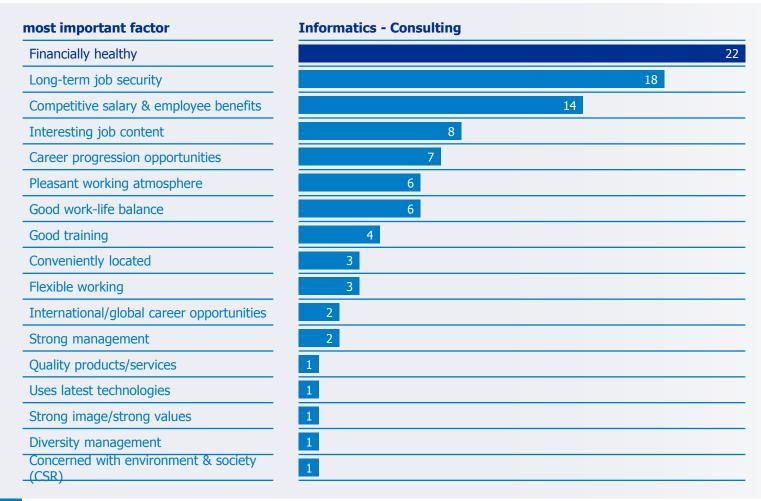
# within the top 5 of most important factors, job security is closely followed by working atmosphere and competitive salary & benefits

which are the top 5 most important factors to you in choosing to work for a specific company?



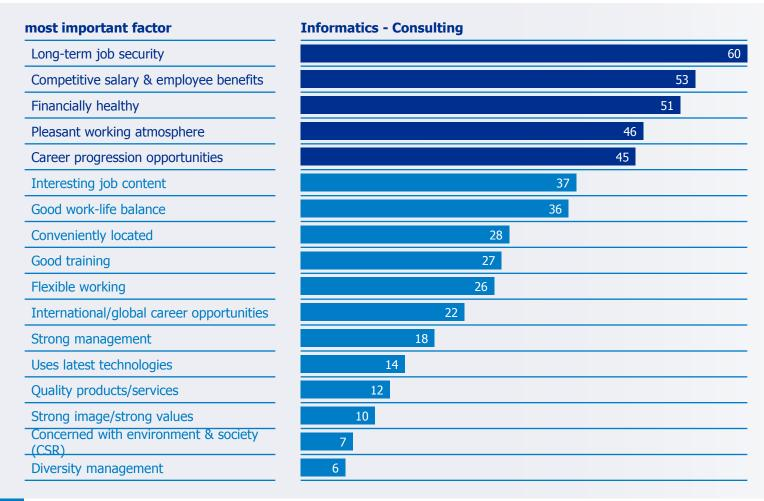
# financial health is more important to respondents currently working in Informatics - Consulting compared to the global ranking, taking first position before long-term job security

which is the most important factor to you in choosing to work for a specific company?



## employees working in Informatics-Consulting most often list job security in their top 5 of most important factors, followed by salary & benefits and employers' financial health

which are the top 5 most important factors to you in choosing to work for a specific company?



### overall results

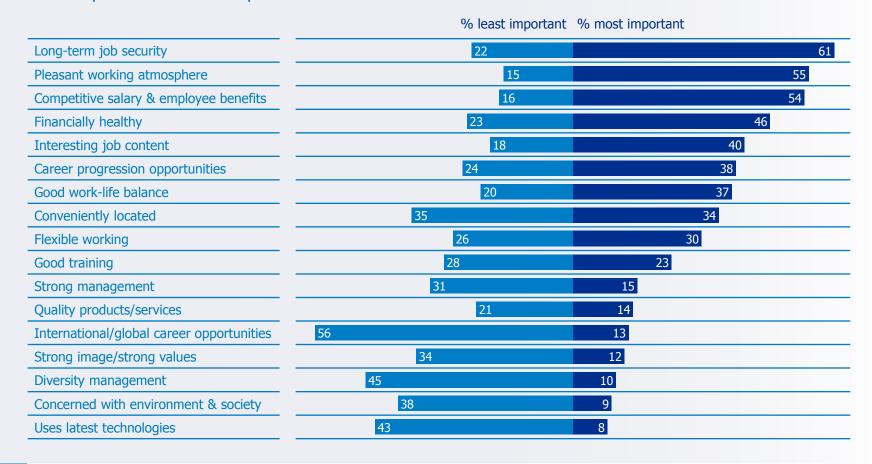
least important versus most important factors when choosing an employer



# least important factors versus most important factors according to the total sample of respondents (Global)

which factors are the least / most important to you in choosing to work for a specific company?

#### least important vs most important factors Global



# least important factors versus most important factors according to respondents currently working in Informatics - Consulting

which factors are the least / most important to you in choosing to work for a specific company?

#### least important vs most important factors in Informatics - Consulting

% least important % most important Long-term job security 27 60 15 53 Competitive salary & employee benefits Financially healthy 28 51 Pleasant working atmosphere 17 46 24 45 Career progression opportunities Interesting job content 21 37 18 36 Good work-life balance 34 Conveniently located 28 27 Good training 31 26 Flexible working 50 22 International/global career opportunities 18 Strong management 31 Uses latest technologies 32 14 22 Quality products/services 12 Strong image/strong values 35 10 Concerned with environment & society Diversity management 46 6

## overall results

recruiting



### recruiting: global

which channels do you use to find a job? (total sample)

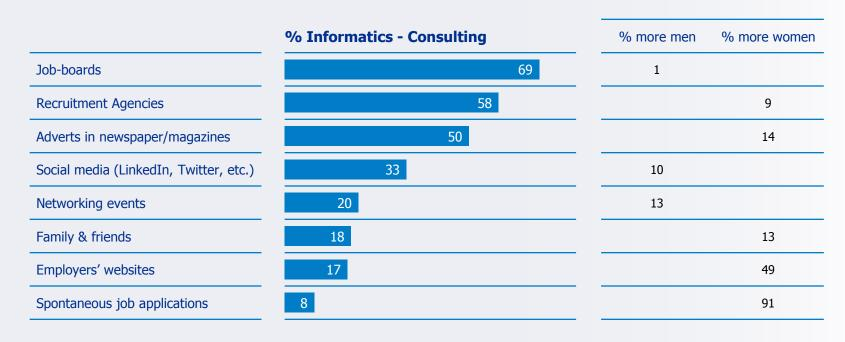


note: scores displayed point at the dominating group with above average rate against the group with below average rate (not displayed)



#### recruiting: Informatics - Consulting

which channels do you use to find a job? (respondents currently working in Informatics - Consulting)



note: scores displayed point at the dominating group with above average rate against the group with below average rate (not displayed)



## comparison between sectors

how attractive is your sector compared to other sectors?



## sector attractiveness based on respondents' perception of the companies included in these sectors within the scope of the Randstad Award survey

amongst respondents (total sample) that know one or more companies operating in this sector

#### in the previous slides

the sector is defined by the group of respondents that currently work in this specific sector, in this case Informatics - Consulting

#### in the next slides

the sector is defined by the companies that represent that sector in each country; the companies are evaluated by the respondents (total sample) regardless of the sector they work in

#### attractiveness sector

amongst respondents that know one or more companies operating in this sector (total sample)

note: the sector ranking is based on respondents' perception of the companies that are included in the research

	would like to work for: (% 4-5)					
	2011	2012				
Automotive/Vehicles	36%	44%				
Informatics - Consulting	41%	44%				
FMCG	37%	40%				
Pharmaceutical/Chemical	40%	39%				
Services	35%	36%				
Utilities	35%	36%				
Non-profit	33%	36%				
Industrial/Manufacturing	37%	36%				
Finance (Banking & Insurance)	33%	34%				
Travel/Leisure/Horeca	32%	33%				
Construction	31%	32%				
Transport/Logistics/Wholesalers	32%	29%				
Retail	26%	28%				



## attractiveness of Informatics - Consulting by factor

amongst respondents that know one or more companies operating in this sector (total sample)

	position of Informatics - Consulting in European countries						
	BE	FR	GE	<b>IT</b> (*)	PL	ESP	UK
Salary & employee benefits :	2/25	4/20	2/21	7/13	10/14	6/16	5/15
Career progression opportunities :	2/25	3/20	3/21	7/13	4/14	3/16	8/15
Pleasant working atmosphere :	7/25	6/20	2/21	2/13	9/14	13/16	8/15
Long-term job security :	5/25	12/20	3/21	10/13	10/14	7/16	8/15
Good work-life balance:	14/25	12/20	3/21	9/13	11/14	12/16	9/15
Financially healthy :	4/25	8/20	2/21	5/13	8/14	8/16	5/15
Interesting job content:	3/25	5/20	1/21	3/13	8/14	5/16	7/15
Good training:	2/25	3/20	1/21	8/13	4/14	1/16	8/15
Strong management :	3/25	4/20	4/21	6/13	11/14	12/16	7/15
Environment & society (CSR) :	14/25	10/20	2/21	6/13	8/14	11/16	11/15

<sup>(\*)</sup> Italy: Telecom

note: no results for The Netherlands as the sector is not as such represented



= within top 3

#### attractiveness of Informatics - Consulting by factor

amongst respondents that know one or more companies operating in this sector (total sample)

	position of Informatics - Consulting in APAC				
	AUS	IND	NZ	SING	JAP
Salary & employee benefits :	21/27	1/8	4/17	7/12	2/16
Career progression opportunities :	19/27	1/8	6/17	5/12	3/16
Pleasant working atmosphere :	15/27	1/8	6/17	4/12	4/16
Long-term job security :	21/27	2/8	8/17	7/12	11/16
Good work-life balance:	18/27	1/8	7/17	1/12	6/16
Financially healthy:	20/27	1/8	4/17	9/12	3/16
Interesting job content:	18/27	1/8	8/17	5/12	5/16
Good training :	20/27	1/8	5/17	5/12	6/16
Strong management :	21/27	1/8	6/17	7/12	4/16
Environment & society (CSR) :	21/27	1/8	13/17	6/12	10/16

Specific sector in countries:

Australia: IT & Telecom + Business Services
India: IT, Communication & Telecom & ITES

New Zealand: IT & Telecom

Singapore: IT & Telecom

Japan: Information & Communication

note: no results for Canada as the sector is not as such represented





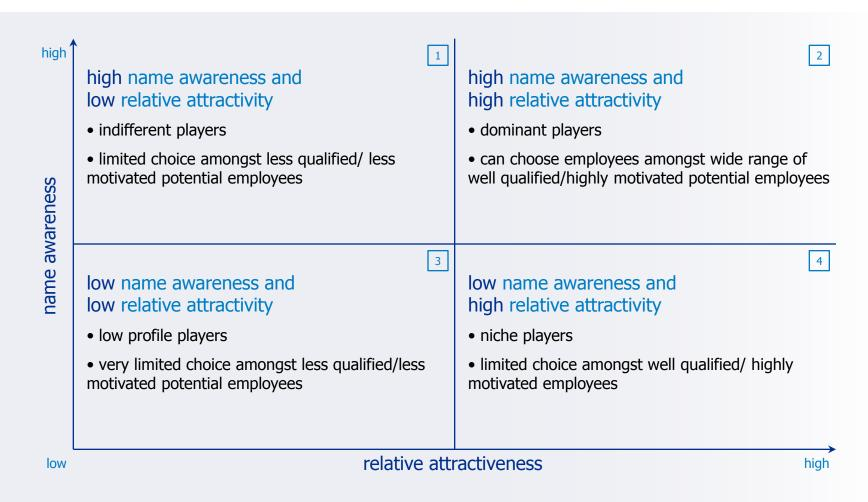
## comparison between sectors

how attractive is your sector for potential employees?



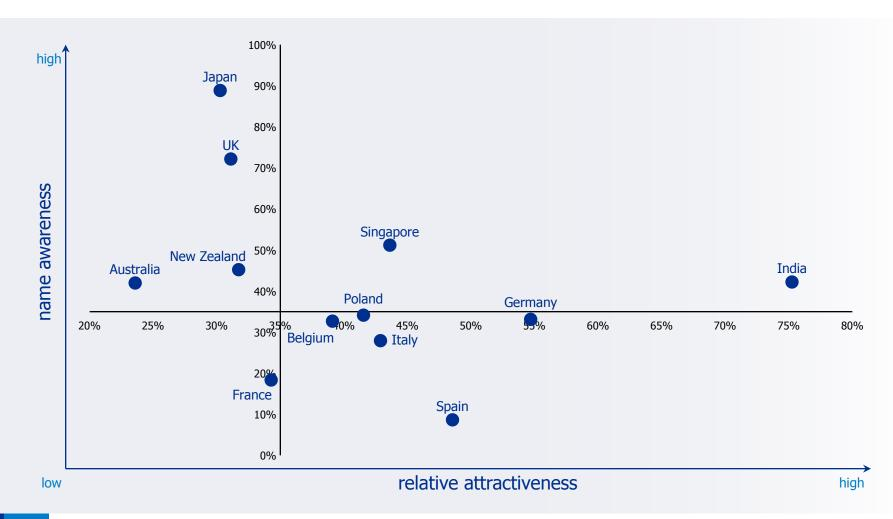
#### Randstad attractivity grid

relative attractiveness by name awareness



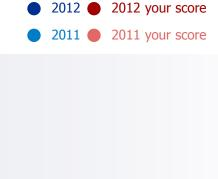
#### attractiveness of Informatics - Consulting in the countries

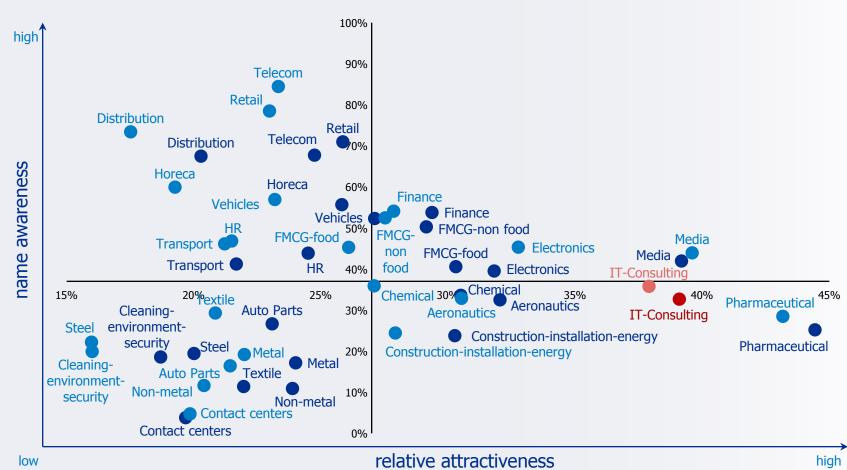
relative attractiveness by name awareness



#### attractiveness sectors - Belgium


amongst respondents that know one or more companies operating in this sector

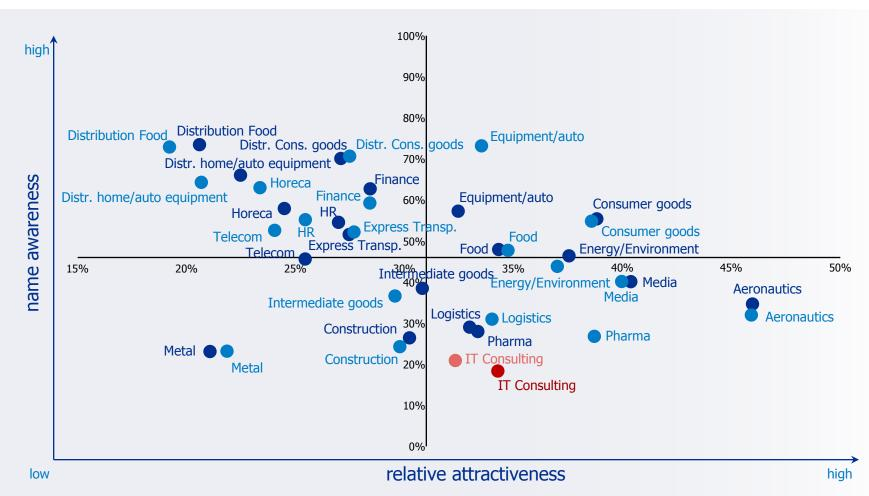




#### attractiveness sectors - France

amongst respondents that know one or more companies operating in this sector

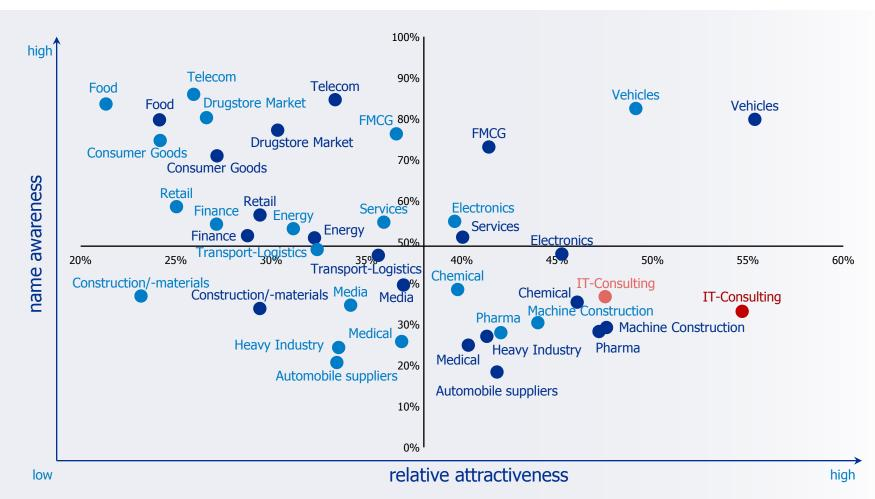




#### attractiveness sectors - Germany

amongst respondents that know one or more companies operating in this sector

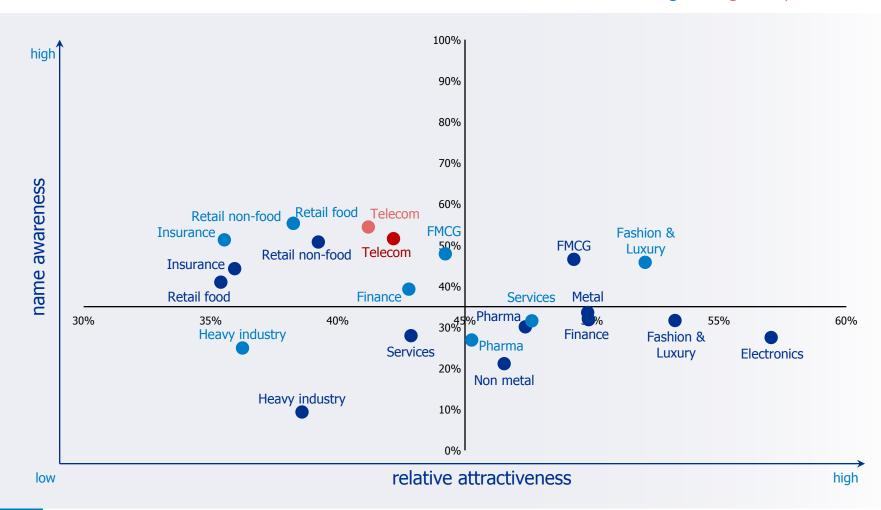




### attractiveness sectors - Italy

amongst respondents that know one or more companies operating in this sector



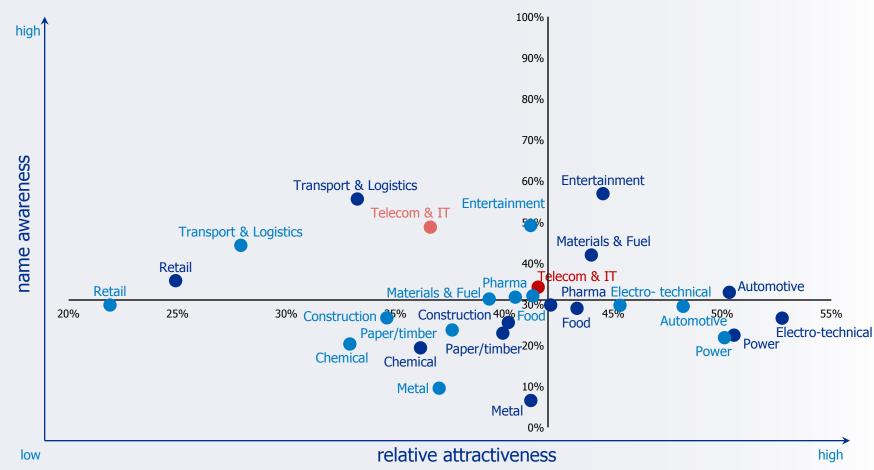


#### attractiveness sectors - Poland

amongst respondents that know one or more companies operating in this sector




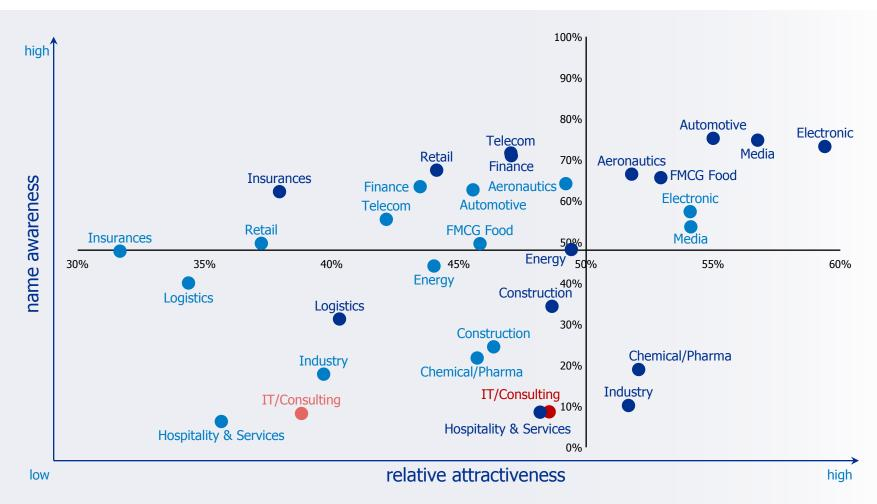
2012 your score



#### attractiveness sectors - Spain


amongst respondents that know one or more companies operating in this sector

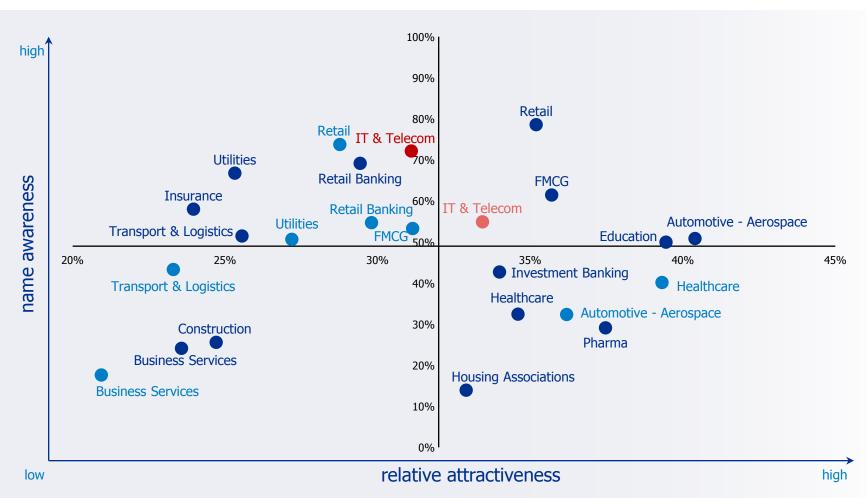




#### attractiveness sectors - UK

amongst respondents that know one or more companies operating in this sector

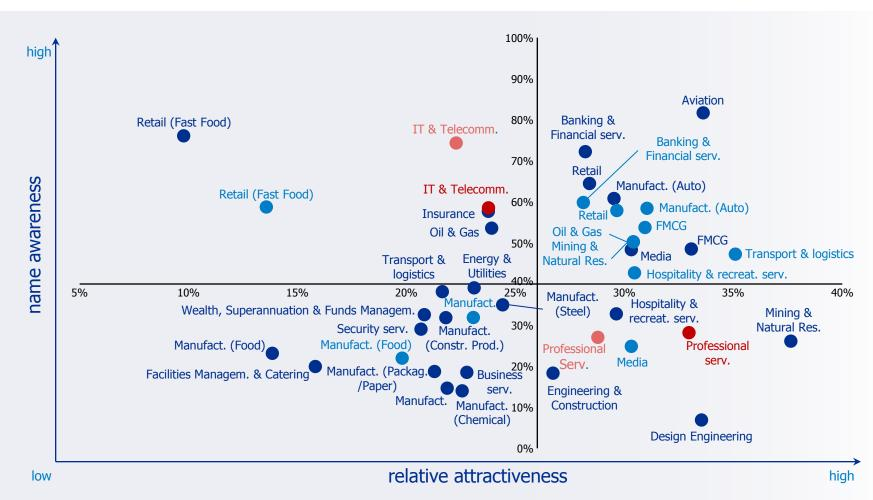




#### attractiveness sectors - Australia

amongst respondents that know one or more companies operating in this sector

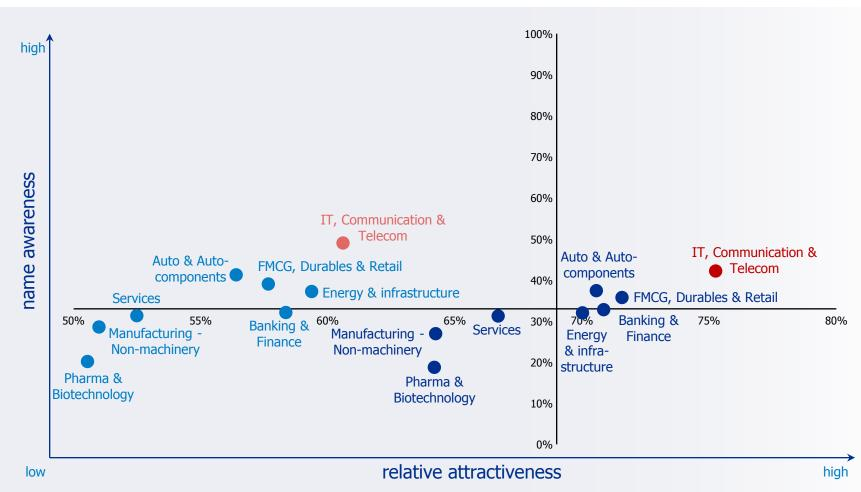




#### attractiveness sectors - India

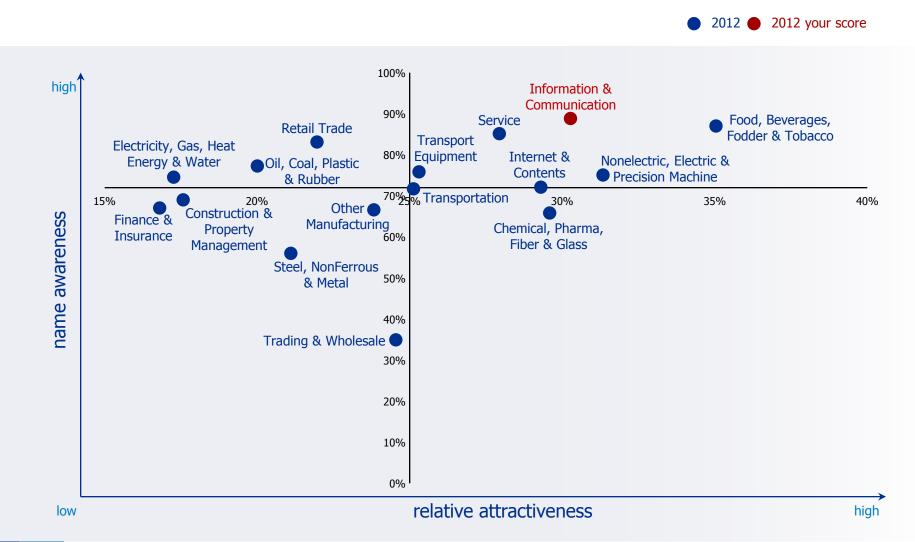
amongst respondents that know one or more companies operating in this sector






#### attractiveness sectors - Japan

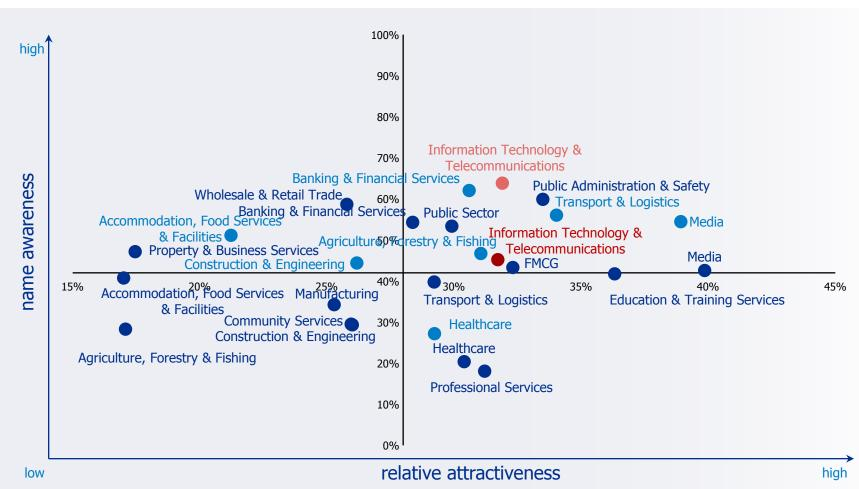
amongst respondents that know one or more companies operating in this sector



#### attractiveness sectors - New Zealand

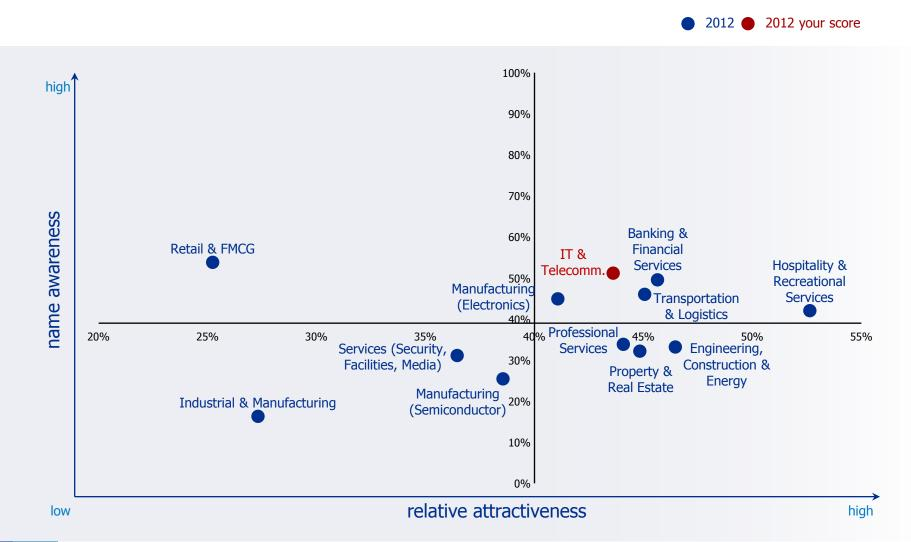
amongst respondents that know one or more companies operating in this sector





#### attractiveness sectors - Singapore

amongst respondents that know one or more companies operating in this sector



good to know you

good to know you

